

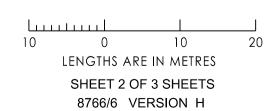


AQUAREVO STAGE 6 BUILDING ENVELOPE PLAN INCLUDING HEIGHT AND SETBACK PROFILE IDENTIFIER CODE





SCALE 1:500 AT A3



6

Breese Pitt Dixon Pty Ltd
1/19 Cato Street
Hawthorn East Vic 3123
Ph: 8823 2300 Fax: 8823 2310
www.bpd.com.au info@bpd.com.au

NOTATIONS

THIS PLAN FORMS PART OF THE
"AQUAREVO BUILDING DESIGN
GUIDELINES." PLEASE REFER TO
THESE GUIDELINES FOR FURTHER
INFORMATION

THE BUILDING ENVELOPES ON THIS PLAN ARE SHOWN ENCLOSED BY CONTINUOUS THICK LINES

PROFILE TYPES (A) (B) (C) (S) (T) (V)

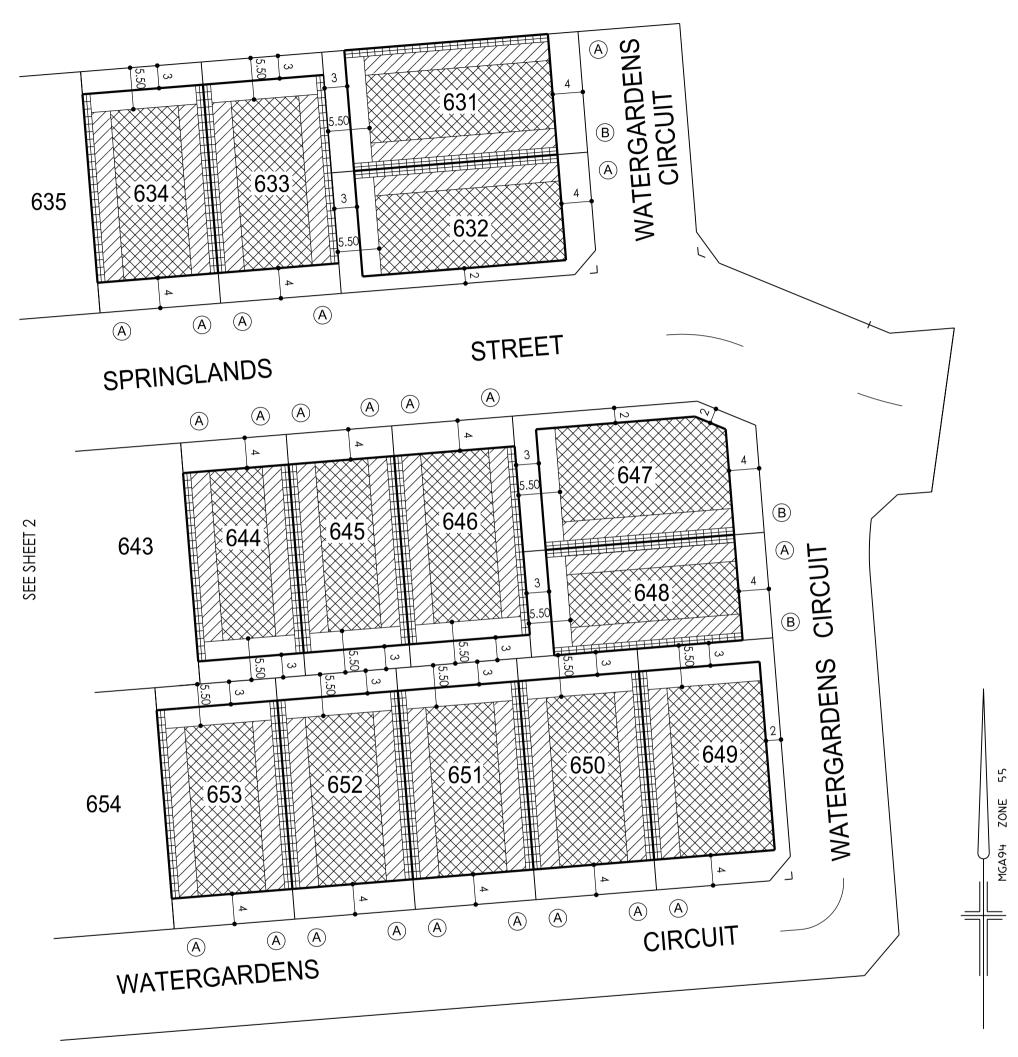
ARE CONTAINED IN THE AQUAREVO

BUILDING DESIGN GUIDELINES

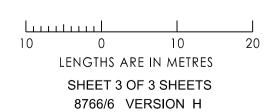
ON LOTS WHERE MORE THAN ONE
BUILDING TO BOUNDARY ZONE
(CROSS HATCHED ON THIS PLAN) IS
SHOWN, A BUILDING CONSTRUCTED
ON THE SAID LOT, MUST ONLY BE
CONSTRUCTED WITHIN THE BUILDING
TO BOUNDARY ZONE WHICH IS
DIRECTLY ADJACENT TO THE
CONSTRUCTED CROSSOVER

AQUAREVO STAGE 6 BUILDING ENVELOPE PLAN INCLUDING HEIGHT AND SETBACK PROFILE IDENTIFIER CODE





SCALE 1:500 AT A3



b

Breese Pitt Dixon Pty Ltd
1/19 Cato Street
Hawthorn East Vic 3123
Ph: 8823 2300 Fax: 8823 2310
www.bpd.com.au info@bpd.com.au

NOTATIONS

THIS PLAN FORMS PART OF THE
"AQUAREVO BUILDING DESIGN
GUIDELINES." PLEASE REFER TO
THESE GUIDELINES FOR FURTHER
INFORMATION

THE BUILDING ENVELOPES ON THIS PLAN ARE SHOWN ENCLOSED BY CONTINUOUS THICK LINES

PROFILE TYPES (A) (B) (C) (S) (T) (V)
ARE CONTAINED IN THE AQUAREVO
BUILDING DESIGN GUIDELINES

ON LOTS WHERE MORE THAN ONE BUILDING TO BOUNDARY ZONE (CROSS HATCHED ON THIS PLAN) IS SHOWN, A BUILDING CONSTRUCTED ON THE SAID LOT, MUST ONLY BE CONSTRUCTED WITHIN THE BUILDING TO BOUNDARY ZONE WHICH IS DIRECTLY ADJACENT TO THE CONSTRUCTED CROSSOVER