# **BUILDING ENVELOPES**

## FOR

# **ASPIRE ESTATE**

STAGE 12 PS734546K version C

ENDORSEMENT
Planning And Environment Act 1987
Melton Planning Scheme
This Plan Is Hereby Endorsed And Forms
Page Of Of The
Plan Referred To In Planning Permit
(CONDING) 10 +11) 1/6/205
Signed For And On Behalf Of Date Date
This Plan Supersedes The Oprresponding Plan
Endorsed On .2

**Bosco Jonson Pty Ltd** A.B.N 15 159 138 827 P.O. Box 5075, South Melbourne, Vic 3205 16 Eestern Road, South Melbourne Vic 3205 Australia Tel 03) 9699 1400 Fox 03) 9699 5992



ref: 2705912BC date: 23/03/2015 version: C

page 1

## BUILDING ENVELOPES

#### LEGEND

Refer "Diagrams and Plans" in this document for further definitions

Single storey Building Envelope (wall height not exceeding 3.6m)

Building to Boundary Zone

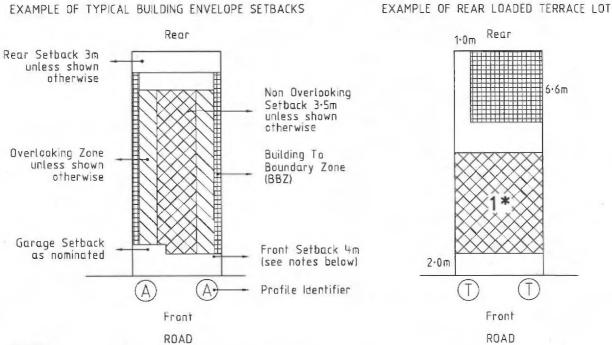


Overlooking Zone - Habitable room windows or raised open spaces are a source of overlooking



Non Overlooking Zone - Habitable room windows or raised open spaces are not a source of overlooking

The registered proprietor or proprietors of the lot are required to build in accordance with the approved building envelopes shown hereon and in the "Profile Diagrams" in this document.



#### NOTES

- The front and side setbacks are measured to the outermost walls of the buildings.
- Garages must be setback a minimum of 5.0m from the front street boundary unless otherwise noted.
- Walls less than 1.0m from the boundary must be within 150mm of the boundary.
- The setback to a side street boundary for a corner lot is 2m unless noted otherwise.
- Porches and verandahs can encroach into the front setback by up to 1.5m at heights of up to 4.5m for a single storey home and heights of up to 9m for a two-storey home.

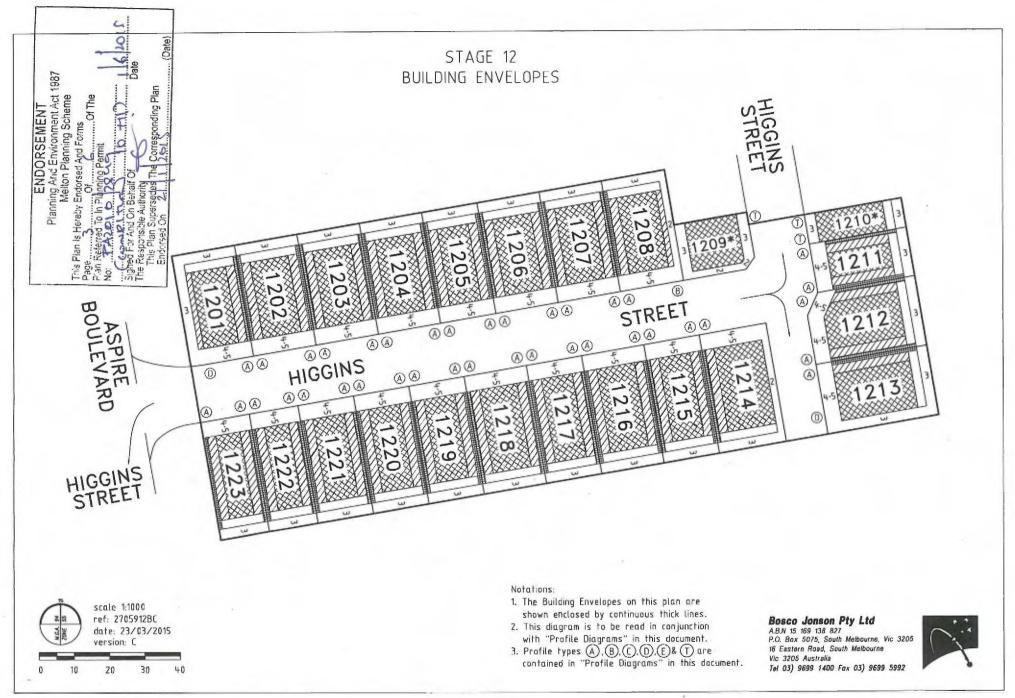
ADDITIONAL NOTATION FOR LOTS MARKED '\*'

- With the exception of garages with access from a laneway, garages must be located or setback behind the front facade of the home.
- Garages setback between 5.0m and 3.9m behind the front street building line are not permitted.
- Minimum private open space required is 25 square metres with a 3m minimum width.
- Maximum building site coverage of 70% is permitted.

ref: 2705912BC date: 23/03/2015 version: C	ENDORSEMENT Planning And Environment Act 1987 Melton Planning Scheme This Plan Is Hereby Endorsed And Forms Page
	No. A. A. C. C. Signed For And On Behalf Of Signed For And On Behalf Of Date The Responsible Authority This Plan Supersedes The Corresponding Plan Endorsed On

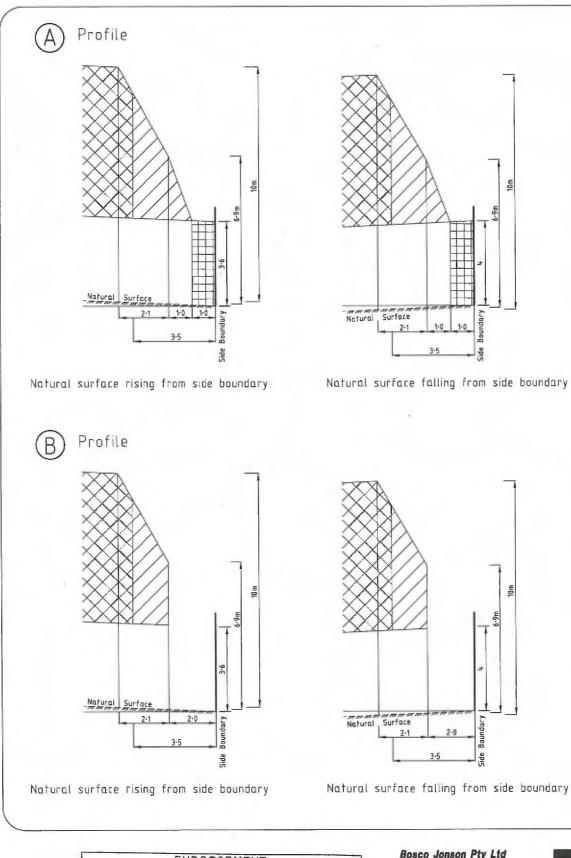
Bosco Jonson Pty Ltd A.B.N 15 169 138 827 P.O. Bax 5075, South Melbourne, Vic 3205 16 Eastern Road, South Melbourne Vic 3205 Australia Tel 03) 9699 1400 Fax 03) 9699 5992





page 3

### PROFILE DIAGRAMS

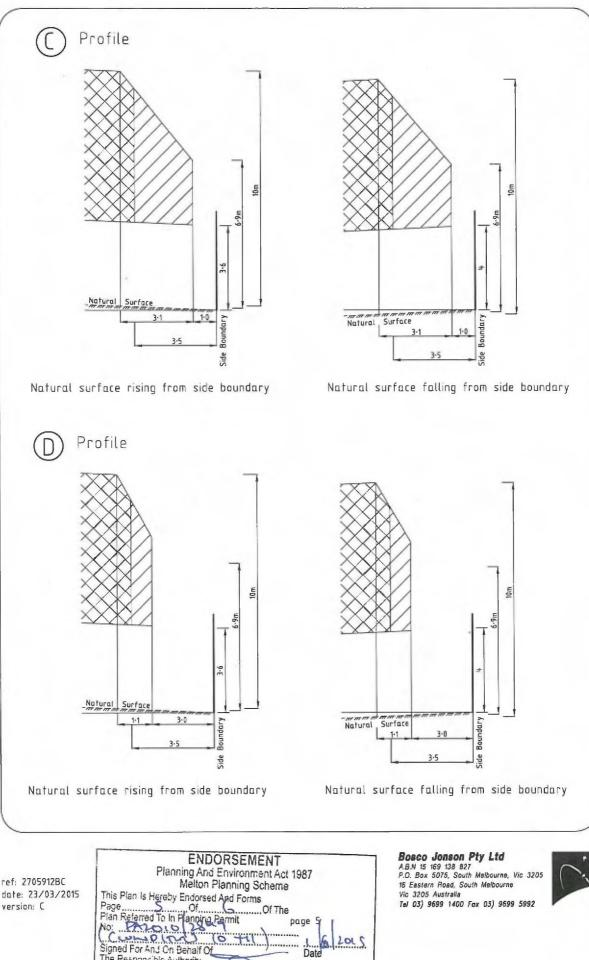




Bosco Jonson Pty Ltd A.B.N 15 169 136 827 P.O. Box 5075, Sauth Melbourne, Vic 3205 16 Eastern Road, South Melbourne Vic 3205 Australia Tel 03) 9699 1400 Fax 03) 9699 5992



### PROFILE DIAGRAMS



page

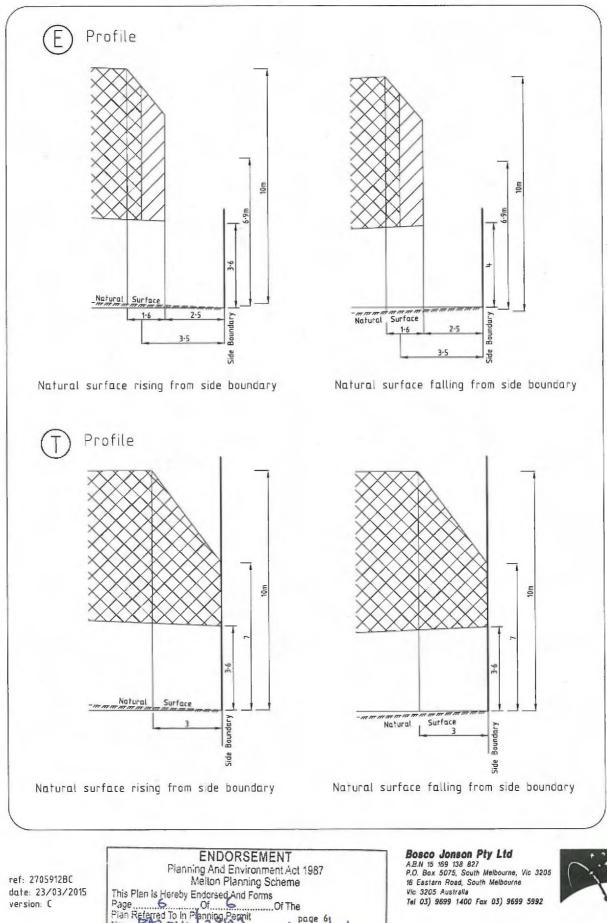
Date

2015

(Date)

10 411)

### PROFILE DIAGRAMS



Planning And Environment Act 19 Melton Planning Scheme This Plan Is Hereby Endorsed And Forms Page Of Of The Plan Referred To In Planning Permit pag No: Signed For And On Behalf Of The Responsible Author By This Plan Supersedes The Opresponding Plan Endorsed On 7 6/2015 Date (Date)

